

Cake Mix - The Essentials

What is a Cake Mix? It's a triangle paper designed to make specific blocks – including some of those shown on the front cover of each Recipe pad. Depending on the Recipe, one stitched recipe card will make ½ a block, 1 complete block or 2 blocks. The Cake Mixes are not quilt patterns but instructions for the quilts we've made can be found on the Moda Fabrics website – http://blog.modafabrics.com/cakemix/.

How many Recipes are there?

- There are 12 Cake Mix Recipes designed to be used with 10" x 10" Layer Cake squares.
- There are 4 Cupcake Mix Recipes designed to be used with 5" x 5" Charm squares.

What's in the pad?

- Front Cover the size of the finished pieces, how many there are and block options.
- Inside Cover the essential tips for stitching the recipe cards and a block setting reference.
- Each pad has 44 sheets or Recipe Cards all 44 sheets are the same.

Fabric preparation.

- Use the fabric squares right out of the package.
- Do not starch fabrics as some recipe cards have only 1/3" clearance on the four sides.

Preparing to stitch.

- Layer two squares right sides together aligning the edges closely.
- Place the layered squares with the lighter square on the top.
- Line up the edge of the paper with the outside point of the pinked edges.
- Use pins to secure the three layers for stitching. Do not use glue or glue basting.
- Do not pin across stitching lines.
- Shorten the stitch length to 12 to 14 stitches or a machine setting of 1.75 to 2.
- 50 wt. thread is recommended with the appropriate needle.

Stitching the recipe card.

- Stitch on the dotted line. If the stitching veers off the line, re-stitch that portion on the line. If the stitches are in the seam allowance, they do not need to be removed. If they are in the triangle or square, the stitches will need to be removed.
- Starting at the star and stitching in the direction of the arrows and numbers will maximize continuous stitching.
- Make sure all the dotted lines have been stitched before cutting.
- Use a rotary cutter and ruler to cut the recipe card apart.
- As always, use a sharp blade and change the blade if it feels like it is getting dull.
- Align the lines of the ruler to lines on the recipe card to keep the ruler straight.
- Make the long cuts first beware of lines that do not go all the way across the recipe card.

Finishing up – pressing and papers.

- Do not press with steam unless you have prepped your squares before stitching.
- Place your thumbnail right on the seam in the middle of the piece. Tear the paper up and away. It will often come off in one piece. Sweep your nail back to remove the strip in the seam allowance.
- Trim the corners it has to be done.
- The recipe cards have been printed with a heat-process that makes the ink permanent and smear-proof.

Piecing the Blocks.

- All seams for block assembly are a scant 1/4".
- For recipe cards that make two blocks, the blocks do not have to be the same.

For more information - https://my.modafabrics.com/categories/cake-mix/cake mix 101


modu FABRICS + SUPPLIES

Cake Mix Recipe

What is a Moda Cake Mix?

Baking a cake can be a complicated process. So can making a quilt. But what if you only needed a few ingredients?

With just1 or 2 Moda Layer Cakes + 1 Cake Mix pad of papers, you have everything you need to make a quilt because each pad includes block and setting options.



Pin & Stitch Pin the layers to secure. Starting at the Star, stitch on the dotted line with a small stitch.




Cut 1

With the ruler placed on the solid lines, cut the recipe card to make four squares.



Press Before removing the paper, press the seams toward the darker triangle.



Layer With right sides together and the lightest fabric on top, layer two squares with a recipe card.



Trim

With the ruler placed on the solid line, trim the outside edges of the recipe card.



Cut 2 With the ruler placed on the solid lines, now cut the each square apart to make triangles.



Remove Paper & Trim Carefully remove the paper from the pressed HTS and trim the corner triangles.

Be Sure to visit our website for more Cake Mix & Cupcake mix Patterns!

Cake Mix Recipe 4 is shown - it makes 8 half-triangle squares that finish at 3¾" or 4".


To Order: modafabrics.com • 800-527-9447

CAKE & CUPCAKE MIX RECIPES

(Foundation Paper Piecing)

What is a Moda Cake Mix? It's a recipe for block parts that makes baking a Layer Cake quilt easier than ever. This unique triangle paper is designed to work in conjunction with Moda's 10" square Layer Cakes. There are also Cupcake Mixes for the 5" Charm Packs!

Each tablet has 44 sheets – one for each layer in a Layer Cake or Charm Square – and a couple of extras for practice. Each pad also includes a few simple block and layout ideas – just add 1 or 2 Moda Layer Cakes or Charm Packs and you're ready to start stitching. There are twelve different Cake Mixes and four different Cupcake Mixes available... *Check the Moda Fabrics website for free Cake Mix recipes like this one.*



Use Stk# CM7 To Make This Quilt



O
O
O
O
O
O
O
O
O
O
O
O
O
O
O
O
O
O
O
O
O
O
O
O
O
O
O
O
O
O
O
O
O
O
O
O
O
O
O
O
O
O
O
O
O
O
O
O
O
O
O
O
O
O
O
O
O
O
O
O
O
O
O
O
O
O
O
O
O
O
O
O
O
O
O
O
O
O
O
O
O
O
O
O
O
O
O
O
O
O
O
O
O
O
O
O
O
O
O
O
O
O
O
O
O
O
O
O
O
O
O
O
O
O
O
O
O
O
O
O
O
O
O
O
O
O
O
O
O
O
O
O
O
O
O
O
O
O
O
O
O
O
O
O
O
O
O
O
O
O
O
O
O
O
O
O
O
O
O
O
O
O
O
O
O
O
O
O
O
O
O
O
O
O
O
O
O
O
O
O
O
O
O
O
O
O
O
O
O
O
O
O
O
O
O
O
O
O
O
O
O
O
O
O
O
O
O
O
O
O
O
O
O
O
O
O
O
O
O
O
O
O
O
O
O
O
O
O
O
O
O
O
O
O
O
O
O
O
O
O
O
O
O
O
O
O
O
O
O
O
O
O
O
O
O
O
O
O
O
O
O
O
O
O
O
O
O
O
O
O
O
O
O
O
O
O
O
O
O
O
O
O
O
O
O
O
O
O
O
O
O
O
O
O
O
O
O
O
O
O
O
O
O
O
O
O
O
O
O
O
O
O
O
O
O
O
O
O
O
O
O
O
O
O
O
O
O
O
O
O
O
O
O
O
O
O
O
O
O
O
O


CAKE & CUPCAKE MIX RECIPES





16 projects from some of the quilting industry's most popular designers. 96 pages, Full color, 8 ¾" x 10 ½", Soft cover. *Royalties from the sale of this book will be donated to Feeding America.

> Moda All Stars: Mix It Up! Stk# B1502 Pack 1 Retail \$27.99



The Cake Mix Quilt Book hits the sweet spot by offering two easy quilt patterns for eight Cake Mixes for a total of 16 quilts! 69 pages, hard cover, spiral bound.

The Cake Mix Book Volume 1 Stk# ISE 920 Pack 1 Multiple 2 Retail \$14.95

Goodies For Quilt Baking

Magic Premium Quilting & Crafting Spray

Removes wrinkles, flattens seams and reduces stretch for point matching.

• Improves accuracy for cutting and sewing.

• Fragrance Free and Flake Free.

Magic Quilt & Craft Trigger 16oz Stk# 20307 Pack 1 Multiple 6 Retail \$9.99

Magic Quilt & Craft Gallon Refill Stk# 20327 Pack 1 Mult 4 Retail \$34.99 Magic Quilt & Craft Aerosol 15oz Stk# 20308 Pack 1 Multiple 6 Retail \$8.99

Magic Quilt & Craft 32oz Refill Stk# 20302 Pack 1 Mult 6 Retail \$14.99





Mary Ellen S PRODUCTS

See website for full collection: modafabrics.com

LINEN FRESH



6 OUNCE Stk# S60066 Pack 48 Retail \$3.95 ea



16 ounce Stk#60063 Pack 6 Retail \$8.95 ea



32 ounce Stk# 60064 Pack 6 Retail \$14.95 ea 0 35234 60064 1



Gallon Stk# 60065 Pack 4 Retail \$43.50 ea 0 352334 60065 8 Mary Ellen's Best Press Makes Ironing (almost) Fun! Available in 4 sizes -Unscented and in 10 scents.

- Two products in one: starch and sizing
- No Clogging, No Flaking, Residue or Spotting
- Relaxes stubborn wrinkles and guards fabric from soiling
- Acid-Free
- Made in the USA

Mary Ellen Requires A \$60 Minimum Order Drop Ship Only



Goodies For Quilt Baking



These bags will hold your layer cakes, charm packs and Recipe cards. With 5 sizes to choose from your projects will be organized in no time!



Elan



Clear Bag w/Zipper 17" x 17" Stk# PB17 Pack 1 Mult 6 Retail \$10.99 Clear Bag w/ Zipper 14" x 14" Stk# PB14 Pack 1 Mult 6 Retail \$9.99 Clear Bag w/Zipper 13" x 10" Stk# PB13 Pack 1 Mult 6 Retail \$9.99 Clear Bag w/ Zipper 14" x 12" Stk# PB12 Pack 1 Mult 6 Retail \$9.99 Clear Bag w/Zipper 5" x 8" Stk# PB5 Pack 1 Mult 6 Retail \$6.99

Starch Savvy

- Formulated specifically for quilting cottons
 Fragrance and flake free formula
- Controls the level of stiffness with single or multiple applications
- Stabilize fabric to avoid block distortion and create flatter seams
 Made in USA

Starch Savvy 16oz Spray Bottle Stk# JT 445 Pack 1 Mult 4 Retail \$11.19



Flat Head Pins



50 Pins .6mm - 2"long Flower Head Pins Stk# 219928 Pack 1 Mult 2 Retail \$11.99



100 Pins .7mm - 2" long Flower Head Pins Stk# 2506 Pack 6 Retail \$13.95

To Order: modafabrics.com • 800-527-9447

Goodies For Quilt Baking



Foundation Piecing Water Pen

Here is the easy way to remove the papers from your Foundation Paper Piecing! Simply fill the Pen with water, then run the brush tip along your seam lines. The tip releases only a small amount of water along the seam line.

Foundation Piecing Water Pen Stk# CM23FPWP Pack 1 Min 2 Retail \$13.99



Dog Ear Clipper Tool


This nifty little notion lets you clip off fabric corners, commonly known as "dog ears," after piecing half square triangle units and before pressing. 1" x 5.5"

Dog Ear Clipper Stk# ISE 799 Pack 1 Min 3 Retail \$9.99

Precision Tweezers

Designed to pull foundation papers from foundation paper piecing. The flatnosed tweezers are perfect for getting up close to the seam line, and the pointed tweezers are perfect from pulling papers at seam intersections.

> Precision Tweezers Stk# CM23PT Pack 1 Min 2 Retail \$13.99 ,,99947 14308 5



Olfa's Rotating self-healing professional quality rotary mats rotate 360°, eliminating the need to move your body or your project around. It's simple to use, just cut, rotate mat, and cut again! Non-slip back for stable, safe cutting and it's light-weight.

Spinning 12" Stk# RM 12S Pack 1 Min 2 Retail \$49.49



Omnigrid Rotating Cutting Mat has a scalloped edge for easy rotating with fingertip, non-slip base, 1/2" overall grid marks for easy alignment, 30, 45, & 60 degree markings for angle cuts. Self healing.

14" Rotating Mat Stk# 14WGR Pack 1 Min 2 Retail \$57.69



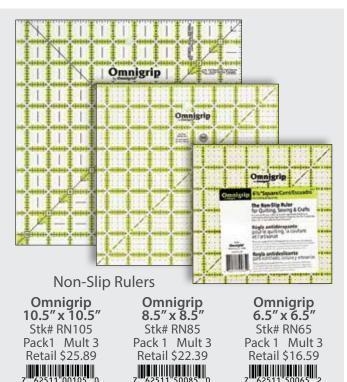
RTY-2DX 45mm Ergo Rotary Cutter Stk# 9654 Pack 1 Retail \$34.49



RB45H-1 Endurance Blade Stk# 1128127 Pack 1 Mult 3 Retail \$15.99



6" x 12" Stk# QR 6X12 Pk 1 Min 2 Retail \$23.49 91511 30092 5



O
O
O
O
O
O
O
O
O
O
O
O
O
O
O
O
O
O
O
O
O
O
O
O
O
O
O
O
O
O
O
O
O
O
O
O
O
O
O
O
O
O
O
O
O
O
O
O
O
O
O
O
O
O
O
O
O
O
O
O
O
O
O
O
O
O
O
O
O
O
O
O
O
O
O
O
O
O
O
O
O
O
O
O
O
O
O
O
O
O
O
O
O
O
O
O
O
O
O
O
O
O
O
O
O
O
O
O
O
O
O
O
O
O
O
O
O
O
O
O
O
O
O
O
O
O
O
O
O
O
O
O
O
O
O
O
O
O
O
O
O
O
O
O
O
O
O
O
O
O
O
O
O
O
O
O
O
O
O
O
O
O
O
O
O
O
O
O
O
O
O
O
O
O
O
O
O
O
O
O
O
O
O
O
O
O
O
O
O
O
O
O
O
O
O
O
O
O
O
O
O
O
O
O
O
O
O
O
O
O
O
O
O
O
O
O
O
O
O
O
O
O
O
O
O
O
O
O
O
O
O
O
O
O
O
O
O
O
O
O
O
O
O
O
O
O
O
O
O
O
O
O
O
O
O
O
O
O
O
O
O
O
O
O
O
O
O
O
O
O
O
O
O
O
O
O
O
O
O
O
O
O
O
O
O
O
O
O
O
O
O
O
O
O
O
O
O
O
O
O
O
O
O
O
O
O
O
O
O
O
O
O
O
O
O
O
O
O
O
O
O
O
O
O
O
O
O
O
O
O
O
O
O
O
O
O
O
O
O
O
O